
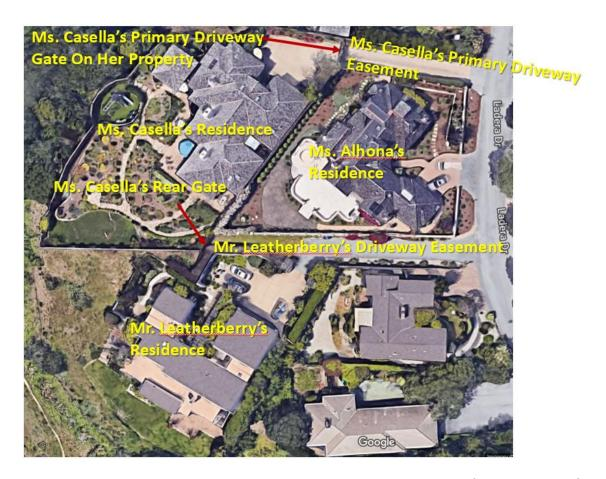
Leatherberry Residence Site Photographs



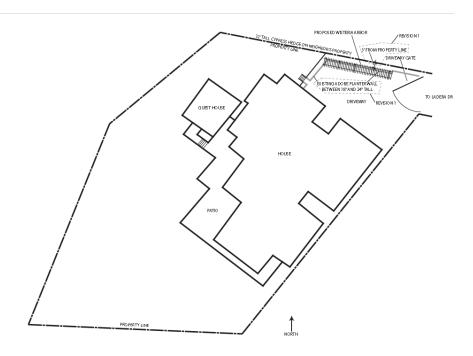
Front (northeast) Elevation of the Residence



Rear (southwest) Elevation



Neighboring Properties in Relation to Mr. Leatherberry's residence (the project site)



Site Plan of Ms. Casella Residence depicting her primary driveway access on the north side



Mr. Leatherberry's existing driveway entry