

CITY OF CARMEL-BY-THE-SEA Monthly Report

September 2019

Public Safety

TO: Honorable Mayor and City Council Members

SUBMITTED BY: Paul Tomasi, Public Safety Director

SUBMITTED ON: October 15, 2019

APPROVED BY: Chip Rerig, City Administrator

AMBULANCE REPORT

Summary of Carmel Fire Ambulance September Calls for Service

AMBULANCE PERFORMANCE MEASURE

The performance goal for Code-3 (life threatening emergency-lights & siren) ambulance calls with a response time of 5 minutes or less from dispatch to arrival is 95%. For the month of September 2019 the ambulance was able to meet the performance measure. The response time was 100% with (0) code-3 calls over 5 minutes.

50 Calls for service in CBTS Average response time: 2:43 min.

31 Code 3 calls for service; Average Response Time 2:30 min. -No calls over 5:00 min.

AMR Responded to 5 calls for service in CBTS during the Month of September.

- 0 calls to cover Carmel's Ambulance while on a call within CBTS
- 2 calls covering the Carmel Ambulance while on a call outside CBTS
- 0 calls cancelled when Carmel's Ambulance responded
- 3 calls responded to while Carmel Ambulance was not on any calls

MONTEREY FIRE REPORT

Summary of Monterey Fire September Calls for Service

FIRE PERFORMANCE MEASURE

The performance goal for Code-3 (life threatening emergency-lights & siren) fire calls with a response time of 5 minutes or less from dispatch to arrival is 95%. For the month of September 2019 the fire department was able to meet the performance measure. The response time was 98% with (1) code-3 calls over 5 minutes.

67 total calls for service in CBTS Average response time: 2:54 min.

51 total Code-3 calls

09/07/2019: 1451 hrs, 25800 Hatton, (5:04 min response); Response distance from station

*There were four additional call for service with a reponse times over five minutes. These were non-emergency calls classified as Code 2.

BEACH FIRES

There were 31 illegal beach fires recorded during the month of September and 13 propane fires:



190907-CFA01278

190907-CFA01279

190912-CFA01302

190912-CFA01303

190914-CFA01321

Emergent

Emergent

Emergent

Emergent

Non-Emergent

9/7/2019

9/7/2019

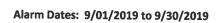
9/12/2019

9/12/2019

9/14/2019

RESPONSE SUMMARY REPORT BY DISTRICT

27015 CARMEL-BY-THE-SEA FIRE AMBULANCE





			MEDICAL RES	SPONSES CARMEL	CITY		
INCIDENT	PRIORITY	DATE	ALARM	ARRIVAL	RESPONSE	CALL CLEARED	STREET
L90901-CFA01250	Emergent	9/1/2019	10:05:41 AM	10:10:06 AM	0:04:25	6:07:14 PM	DOLORES ST / 2ND AVE
190902-CFA01257	Emergent	9/2/2019	9:21:35 PM	9:23:18 PM	0:01:43	9:40:00 PM	OCEAN AVE / SAN CARLOS
190903-CFA01258	Emergent	9/3/2019	11:34:01 AM	11:36:10 AM	0:02:09	11:49:01 AM	JUNIPERO AVE / 3RD AVE
90904-CFA01264	Emergent	9/4/2019	8:24:31 AM	8:27:21 AM	0:02:50	9:45:00 AM	OCEAN AVE / SCENIC RD
.90904-CFA01266	Emergent	9/4/2019	12:53:22 PM	12:57:51 PM	0:04:29	1:00:54 PM	SAN CARLOS ST / OCEAN A
90905-CFA01270	Emergent	9/5/2019	7:24:00 AM	7:27:00 AM	0:03:00	7:34:00 AM	SCENIC/ 8TH
90906-CFA01272	Emergent	9/6/2019	8:28:47 AM	8:30:34 AM	0:01:47	9:15:00 AM	JUNIPERO AVE / OCEAN AV
90906-CFA01274	Emergent	9/6/2019	6:01:41 PM	6:03:06 PM	0:01:25	6:05:49 PM	JUNIPERO AVE / 4TH AVE
90908-CFA01286	Emergent	9/8/2019	6:58:33 PM	7:01:00 PM	0:02:27	7:28:25 PM	TORRES ST / 1ST AVE
90910-CFA01296	Emergent	9/10/2019	2:28:24 PM	2:31:29 PM	0:03:05	3:29:13 PM	2ND AVE / CARPENTER ST
90913-CFA01308	Emergent	9/13/2019	9:31:27 AM	9:32:08 AM	0:00:41	10:08:05 AM	MISSION ST / 5TH AVE
90914-CFA01320	Emergent	9/14/2019	8:58:09 PM	8:59:39 PM	0:01:30	9:18:01 PM	DOLORES ST / 7TH AVE
90915-CFA01322	Emergent	9/15/2019	1:12:04 AM	1:14:49 AM	0:02:45	1:22:10 AM	SAN CARLOS ST / 7TH AVE
90917-CFA01330	Emergent	9/17/2019	1:56:33 PM	1:58:08 PM	0:01:35	2:11:33 PM	DOLORES ST / OCEAN AVE
90917-CFA01332	Emergent	9/17/2019	7:01:40 PM	7:04:21 PM	0:02:41	7:08:14 PM	PINE RIDGE RD / FOREST F
90918-CFA01339	Emergent	9/18/2019	11:53:07 PM	11:55:41 PM	0:02:34	12:18:59 AM	SAN CARLOS ST / 7TH AVE
90919-CFA01343	Emergent	9/19/2019	4:17:30 PM	4:19:22 PM	0:01:52	5:16:57 PM	SAN CARLOS ST / 4TH AVE
90920-CFA01346	Emergent	9/20/2019	6:16:35 AM	6:20:25 AM	0:03:50	7:07:52 AM	SCENIC RD / 8TH AVE
90923-CFA01362	Emergent	9/23/2019	3:34:51 PM	3:37:59 PM	0:03:08	3:59:39 PM	SCENIC RD / 9TH AVE
90923-CFA01365	Emergent	9/23/2019	8:57:55 PM	8:58:53 PM	0:00:58	9:26:55 PM	5TH AVE / SAN CARLOS ST
90924-CFA01371	Emergent	9/24/2019	7:50:54 PM	7:50:58 PM	0:00:04	8:09:09 PM	SAN CARLOS ST / 7TH AVE
90926-CFA01376	Emergent	9/26/2019	12:16:44 PM	12:17:57 PM	0:01:13	12:50:00 PM	OCEAN AVE / MISSION ST
90926-CFA01377	Emergent	9/26/2019	2:57:01 PM	2:58:50 PM	0:01:49	3:53:53 PM	5TH AVE / JUNIPERO AVE
90926-CFA01379	Emergent	9/26/2019	9:54:07 PM	9:56:28 PM	0:02:21	10:30:59 PM	LINCOLN ST / 7TH AVE
90927-CFA01380	Emergent	9/27/2019	4:39:39 AM	4:43:26 AM	0:03:47	5:04:00 AM	DOLORES ST / 12TH AVE
90928-CFA01387	Emergent	9/28/2019	1:24:16 AM	1:28:46 AM	0:04:30	1:50:00 AM	JUNIPERO AVE / ALTA AVE
90928-CFA01388	Emergent	9/28/2019	5:36:45 AM	5:40:31 AM	0:03:46	6:22:28 AM	SAN CARLOS ST / 4TH AVE
90928-CFA01390	Emergent	9/28/2019	2:03:41 PM	2:06:32 PM	0:02:51	2:29:48 PM	9TH AVE / LINCOLN ST
90929-CFA01395	Emergent	9/29/2019	1:28:36 AM	1:32:02 AM	0:03:26	1:36:56 AM	MISSION ST / 7TH AVE
90929-CFA01396	Emergent	9/29/2019	1:45:24 AM	1:48:37 AM	0:03:13	2:33:54 AM	CASANOVA ST / 9TH AVE
00929-CFA01397	Emergent	9/29/2019	6:23:10 PM	6:24:47 PM	0:01:37	6:58:00 PM	OCEAN AVE / SAN CARLOS
UMBER OF EMS	INCIDENTS	31		AVERAGE RESPONSE	0:02:30		
			FIRE RESPO	NSES CARMEL CI	ГҮ		
CIDENT	PRIORITY	DATE	ALARM	ARRIVAL	RESPONSE	CALL CLEARED	STREET
90901-CFA01249	Emergent	9/1/2019	10:05:41 AM	10:10:06 AM	0:04:25	12:45:36 PM	24715 CABRILLO ST
90902-CFA01254	Emergent	9/2/2019	11:36:13 AM	11:38:08 AM	0:01:55	11:38:45 AM	5TH AVE / SAN CARLOS ST

2:56:17 PM

4:42:49 PM

10:12:23 AM

2:43:27 PM

9:54:56 PM

0:05:04

0:03:24

0:05:19

0:02:17

0:02:11

3:05:00 PM

4:51:13 PM

10:15:49 AM

2:46:56 PM

10:41:48 PM

CAMINO REAL ST / 10TH AVE

MONTE VERDE ST / OCEAN AVE

10TH AVE / SCENIC RD

JUNIPERO AVE / 5TH AVE

25800 HATTON RD

2:51:13 PM

4:39:25 PM

10:07:04 AM

2:41:10 PM

9:52:45 PM

NUMBER OF FIRE	INCIDENTS	19		AVERAGE RESPONSE	0:03:15		
190925-CFA01375	Emergent	9/25/2019	5:49:34 PM	5:51:19 PM	0:01:45	5:53:04 PM	JUNIPERO AVE / 5TH AVE
190925-CFA01373	Emergent	9/25/2019	10:28:26 AM	10:31:31 AM	0:03:05	10:43:45 AM	9TH AVE / MONTE VERDE ST
190922-CFA01356	Emergent	9/22/2019	10:10:52 AM	10:12:20 AM	0:01:28	10:29:48 AM	OCEAN AVE / SCENIC RD
190922-CFA01355	Emergent	9/22/2019	4:53:50 AM	4:57:04 AM	0:03:14	5:08:19 AM	SAN CARLOS ST / 7TH AVE
190922-CFA01354	Emergent	9/22/2019	3:14:31 AM	3:17:11 AM	0:02:40	3:26:05 AM	SANTA FE ST / 5TH AVE
190921-CFA01352	Emergent	9/21/2019	8:54:44 PM	8:57:38 PM	0:02:54	8:59:05 PM	8TH AVE / CASANOVA ST
190918-CFA01337	Emergent	9/18/2019	5:39:23 PM	5:42:51 PM	0:03:28	5:59:00 PM	CAMINO REAL ST / 9TH AVE
190916-CFA01329	Non-Emergent	9/16/2019	4:55:40 PM	5:00:26 PM	0:04:46	5:10:15 PM	3005 LASUEN DR
190916-CFA01328	Non-Emergent	9/16/2019	3:18:30 PM	3:21:48 PM	0:03:18	3:30:53 PM	JUNIPERO AVE / 10TH AVE
190916-CFA01326	Non-Emergent	9/16/2019	12:50:30 PM	12:53:00 PM	0:02:30	1:11:15 PM	SANTA FE ST / 5TH AVE
190915-CFA01324	Non-Emergent	9/15/2019	4:55:36 PM	5:01:02 PM	0:05:26	5:05:29 PM	SCENIC RD / 10TH AVE
190915-CFA01323	Emergent	9/15/2019	3:58:23 PM	4:01:07 PM	0:02:44	4:09:27 PM	DOLORES ST / 1ST AVE

TOTAL CARMEL CITY CALLS 50 TOTAL AVERAGE RESPONSE TIME 0:02:47

RESPONSES BY DISTRICT									
INCIDENT	DATE	ALARM	ARRIVAL	RESPONSE	STREET				
CARMEL HIGHLANDS									
INCIDENT									
190903-CFA01263	9/3/2019	6:23:35 PM	6:28:18 PM	0:04:43	247 FERN CANYON RD				
190908-CFA01285	9/8/2019	5:44:27 PM	5:52:36 PM	0:08:09	176 SONOMA LN				
190910-CFA01298	9/10/2019	11:01:49 PM	11:12:02 PM	0:10:13	173 SPINDRIFT RD				
190912-CFA01306	9/12/2019	10:54:06 PM	11:05:19 PM	0:11:13	47 YANKEE POINT DR				
190914-CFA01317	9/14/2019	10:10:09 AM	10:21:00 AM	0:10:51	7 MAL PASO RD				
190923-CFA01359	9/23/2019	8:09:55 AM	8:22:04 AM	0:12:09	144 SAN REMO RD				
190924-CFA01372	9/24/2019	11:58:46 PM	12:10:17 AM	0:11:31	120 HIGHLAND DR				
Subtotal	7	Avei	age Response Time	0:09:50	Carmel Highlands				

CITICOS					
INCIDENT					
190901-CFA01245	9/1/2019	2:24:04 AM	2:32:15 AM	0:08:11	DOUGHERTY CT / DOUGHERTY PL
190901-CFA01245	9/1/2019	2:24:04 AM	2:32:15 AM	0:08:11	DOUGHERTY CT / DOUGHERTY PL
190902-CFA01255	9/2/2019	12:50:57 PM	12:56:08 PM	0:05:11	25845 HATTON RD
190902-CFA01256	9/2/2019	4:20:09 PM	4:26:53 PM	0:06:44	3619 EASTFIELD RD
190903-CFA01260	9/3/2019	2:30:01 PM	2:31:36 PM	0:01:35	3600 OCEAN AVE
190904-CFA01267	9/4/2019	3:31:47 PM	3:35:09 PM	0:03:22	3243 CAMINO DEL MONTE
190906-CFA01273	9/6/2019	11:18:21 AM	11:24:04 AM	0:11:31	25845 HATTON RD
190904-CFA01268	9/4/2019	5:38:22 PM	5:42:02 PM	0:03:40	55 CARMEL RANCHO SHOPPING CENT
190904-CFA01269	9/4/2019	7:52:41 PM	7:57:13 PM	0:04:32	CARPENTER ST / VALLEY WAY
190907-CFA01275	9/7/2019	12:04:57 AM	12:10:30 AM	0:05:33	26245 CARMEL RANCHO BLVD
190908-CFA01284	9/8/2019	10:09:50 AM	10:14:30 AM	0:04:40	26245 CARMEL RANCHO BLVD
190908-CFA01287	9/8/2019	9:15:32 PM	9:18:20 PM	0:02:48	25293 RANDALL WAY
190911-CFA01301	9/11/2019	5:21:37 PM	5:31:06 PM	0:09:29	26249 OCEAN VIEW AVE
190911-CFA01299	9/11/2019	10:13:11 AM	10:17:27 AM	0:04:16	6 CROSSROADS MALL
190912-CFA01304	9/12/2019	4:06:28 PM	4:11:33 PM	0:11:31	26245 CARMEL RANCHO BLVD
190913-CFA01312	9/13/2019	5:22:31 PM	5:26:50 PM	0:04:19	GUADALUPE ST / SERRA AVE
190914-CFA01316	9/14/2019	12:21:17 AM	12:27:51 AM	0:06:34	24520 OUTLOOK DR
190914-CFA01318	9/14/2019	12:13:49 PM	12:17:25 PM	0:03:36	2767 15TH AVE
190916-CFA01325	9/16/2019	10:10:03 AM	10:11:26 AM	0:01:23	3390 MOUNTAIN VIEW AVE
190910-CFA01323	9/20/2019	10:28:29 AM	10:33:25 AM	0:04:56	26048 ATHERTON DR
130320-CFA01343	3/20/2013	10.20.25 AH			

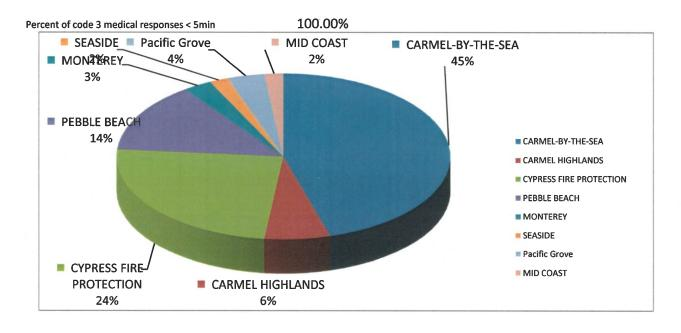
190921-CFA01351	9/21/2019	5:52:32 PM	5:53:32 PM	0:01:00	6 CROSSROADS MALL
190922-CFA01358	9/22/2019	4:55:02 PM	4:59:36 PM	0:11:31	26245 CARMEL RANCHO BLVD
190923-CFA01361	9/23/2019	2:57:44 PM	3:02:49 PM	0:05:05	RMEL VALLEY RD / CARMEL RANCHO
190923-CFA01363	9/23/2019	4:32:45 PM	4:36:27 PM	0:03:42	26265 CARMELO ST
190924-CFA01366	9/24/2019	6:02:39 AM	6:11:24 AM	0:08:45	3575 EDGEFIELD PL
190924-CFA01367	9/24/2019	7:24:09 AM	7:29:44 AM	0:05:35	26265 CARMELO ST
190930-CFA01399	9/30/2019	10:39:29 AM	10:46:16 AM	0:06:47	25375 ARRIBA DEL MUNDO DR
190930-CFA01403	9/30/2019	6:17:10 PM	6:20:24 PM	0:03:14	26360 MISSION FIELDS RD
Subtotal	27		Average Response Time	0:05:32	CYPRESS
MID COAST					
INCIDENT			***		708
190917-CFA01334	0/47/2040	0.44.50.50			
	9/17/2019	8:16:58 PM	8:32:38 PM	0:15:40	36753 HWY 1
190919-CFA01342	9/19/2019	1:56:09 PM	2:20:00 PM	0:23:51	38841 PALO COLORADO RD
Subtotal	2		Average Response Time	0:19:45	MID COAST
PACIFIC GROVE					
INCIDENT					
190907-CFA01281	9/7/2019	Aml 5:11:45 PM	Arr 5:17:13 PM	0:05:28	356 PINE AVE
190909-CFA01292	9/9/2019	Aml 11:46:21 AM	Arr 12:00:17 PM	0:13:56	615 SUNSET DR
190913-CFA01313	9/13/2019	Ami 6:11:40 PM	Arr 6:17:30 PM	0:05:50	232 GRANITE ST
190927-CFA01385	9/27/2019	Aml 7:20:02 PM	Arr 7:29:21 PM	0:09:19	1155 MONARCH LN
Subtotal	4		Average Response Time	0:08:38	PACIFIC GROVE
MONTEREY INCIDENT					
190918-CFA01336	9/18/2019	7:37:34 AM	7:45:15 AM	0:07:41	200 GLEN WOOD CIRCLE
190920-CFA01348	9/20/2019	8:39:05 AM	8:48:45 AM	0:09:40	343 DELA VINA AVE
190927-CFA01382	9/27/2019	9:28:55 AM	9:31:58 AM	0:03:03	200 GLENWOOD CIR
190928-CFA01394	9/28/2019	11:20:53 PM	11:32:26 PM	0:11:33	800 CASANOVA AVE
Subtotal	4		Average Response Time	0:07:59	MONTEREY
J 6 6 6 6 6 6 6 6 6 6 6 6 6 6 6 6 6 6 6		-	Average Response Time	0.07.33	MONTERET
PEBBLE BEACH					
INCIDENT					
190901-CFA01253	9/1/2019	5:01:24 PM	5:13:11 PM	0:11:47	3141 SEVENTEEN MILE DR
190907-CFA01282	9/7/2019	11:10:21 PM	11:17:56 PM	0:07:35	3152 FOREST LAKE RD
190909-CFA01293	9/9/2019	5:02:34 PM	5:14:47 PM	0:12:13	1127 MESTRES DR
90909-CFA01295	9/9/2019	10:18:36 PM	10:23:56 PM	0:05:20	3384 SEVENTEEN MILE DR
90910-CFA01297	9/10/2019	4:34:19 PM	4:40:55 PM	0:06:36	3908 RONDA RD
190912-CFA01305	9/12/2019	9:06:20 PM	9:12:57 PM	0:06:37	3274 STEVENSON DR
90913-CFA01307	9/13/2019	8:08:20 AM	8:18:05 AM	0:11:31	SEVENTEEN MILE DR / BIRD ROCK R
90917-CFA01333	9/17/2019	5:29:00 PM	5:39:00 PM	0:10:00	3294 17 MILE DRIVE
90919-CFA01340	9/19/2019	6:45:03 AM	6:58:01 AM	0:12:58	1176 SIGNAL HILL RD
.90922-CFA01357	9/22/2019	12:05:56 PM	12:11:29 PM	0:05:33	1518 CYPRESS DR
90926-CFA01378	9/26/2019	4:16:20 PM	4:23:34 PM	0:07:14	3152 FOREST LAKE RD
90928-CFA01389	9/28/2019	9:46:48 AM	10:00:34 AM	0:13:46	SEVENTEEN MILE DR / OCEAN RD
90927-CFA01383	9/27/2019	11:02:12 AM	11:10:14 AM	0:08:02	1531 RIATA RD
.90928-CFA01391	9/28/2019	3:25:02 PM	3:28:43 PM	0:03:41	3770 WHITMAN CIR
190930-CFA01398	9/30/2019	9:42:47 AM	9:49:55 AM	0:11:31	SEVENTEEN MILE DR / ALVARADO LI
Subtotal	15		Average Response Time	0:08:58	PEBBLE BEACH
SEASIDE					
INCIDENT					
190901-CFA01252	9/1/2019	3:36:12 PM	3:40:52 PM	0:04:40	1849 NADINA ST

190913-CFA01315	9/13/2019	8:21:27 PM	8:31:11 PM	0:09:44	2070 MILITARY AVE
Subtotal	2	A	verage Response Time	0:07:12	SEASIDE
TOTAL All CALLS	111	TOTAL AVE	RAGE RESPONSE TIME	0:05:31	

CITY OF CARMEL - FIRE AMBULANCE DEPARTMENT AUGUST 2019

Response Summary Report by District Type

<u>District Response</u>	Number	Average Response Time
CARMEL-BY-THE-SEA	50	0:02:43
CARMEL HIGHLANDS	7	0:08:53
CYPRESS FIRE PROTECTION	27	0:05:07
PEBBLE BEACH	15	0:08:10
MONTEREY	3	0:09:19
SEASIDE	2	0:08:58
Pacific Grove	4	0:10:21
MID COAST	2	0:23:36
Total Responses	110	0:05:17





RESPONSE SUMMARY REPORT BY INCIDENT TYPE

27060 CARMEL-BY-THE-SEA

Alarm Date From: 9/1/2019 To: 9/30/2019



- Constant	and the same of th					रव रारवट्रास
INCIDENT	DATE	ALARM	ARRIVAL RE	SPONSE	STREET	
311	Medical assist,	assist EMS crew	1			
19-0006279	9/4/2019	8:25:12	8:28:27	0:03:15	SCENIC	OCEAN
19-0006816	9/24/2019	19:50:54	19:50:58	0:00:04	SAN CARLOS	OCEAN
19-0006876	9/27/2019	4:39:39	4:44:14	0:04:35	DOLORES	7TH
Subtotal	3	Avei	rage Response Tim		DOLONES	12TH
320	Emergency med	dical service, oth	ner			
19-0006249	9/2/2019	21:21:35	21:24:01	0:02:26	OCEAN	CAN CADLOC
Subtotal	1	Aver	age Response Tim			SAN CARLOS
321	EMS call, exclud	ling vehicle acci	dent with injury			
19-0006289	9/4/2019	12:52:56	12:55:40	0:02:44	MISSION	0.07111
19-0006309	9/5/2019	10:33:05	10:36:24	0:03:19	GUADALUPE	OCEAN
19-0006409	9/8/2019	18:58:33	19:01:44	0:03:11	TORRES	3RD
19-0006432	9/9/2019	17:45:36	17:47:52	0:02:16	6TH	1ST
19-0006454	9/10/2019	15:19:07	15:21:30	0:02:10	JUNIPERO	MISSION
19-0006530	9/13/2019	9:30:42	9:32:08	0:02:23	MISSION	10TH
19-0006604	9/16/2019	10:12:25	10:13:36	0:01:20		5TH
L9-0006645	9/17/2019	13:56:33	13:58:26	0:01:11	JUNIPERO	4TH
19-0006697	9/19/2019	16:17:30	16:19:35	0:02:05	DOLORES	OCEAN
19-0006706	9/20/2019	6:16:35	6:21:02	0:02:03	SAN CARLOS	4TH
9-0006776	9/23/2019	15:34:51	15:34:56	0:04:27	SCENIC	HT8
9-0006786	9/23/2019	20:57:55	20:59:29	0:00:05	SCENIC	9TH
9-0006860	9/26/2019	12:16:44	12:18:29		SAN CARLOS	5TH
9-0006863	9/26/2019	14:57:01	14:58:50	0:01:45	OCEAN	MISSION
9-0006873	9/26/2019	21:54:07	21:56:58	0:01:49	5TH	JUNIPERO
9-0006884	9/27/2019	11:35:53	11:35:55	0:02:51	LINCOLN	7TH
9-0006900	9/28/2019	5:36:45	5:41:09	0:00:02	MISSION	6TH
9-0006925	9/29/2019	1:45:24	1:49:09	0:04:24	4TH	SAN CARLOS
9-0006946	9/29/2019	18:23:10	18:25:02	0:03:45 0:01:52	CASANOVA OCEAN	9TH
				0.01.32	OCEAN	SAN CARLOS

19-0006972	9/30/2019	17:18:26	17:20:13	0:01:47	DOLOREC	
Subtotal	20		age Response Time		DOLORES	2ND
322	Motor vehicle a	ccident with inj	uries			
19-0006452	9/10/2019	14:28:24	14:31:29	0:03:05	2ND	CARPENTER
Subtotal	1	Avera	age Response Time	0:03:05		CARPENTER
323	Motor vehicle/r	edestrian accid	ent (MV Ped)			
19-0006334	9/6/2019	8:28:47	8:30:43	0:01:56	JUNIPERO	0.054.11
Subtotal	1	Avera	age Response Time	0:01:56	JONIFERO	OCEAN
324	Motor Vehicle A	Accident with no	iniuries			
19-0006260	9/3/2019	11:34:01	11:36:43	0:02:42	JUNIPERO	200
19-0006840	9/25/2019	17:14:32	17:17:05	0:02:42	JUNIPERO	3RD
19-0006907	9/28/2019	14:03:41	14:06:32	0:02:51		OCEAN
Subtotal	3		nge Response Time	0:02:31	LINCOLN	9TH
411	Gasoline or othe	er flammahle ligi	uid enill			
19-0006238	9/2/2019	11:36:13	11:38:08	0:01:55	5TH	
Subtotal	1		ge Response Time	0:01:55	3111	SAN CARLOS
			g	0.02.55		
412	Gas leak (natura	l gas or LPG)				
19-0006827	9/25/2019	10:28:26	10:32:36	0:04:10	9TH	MONTE VERDE
Subtotal	1	Avera	ge Response Time	0:04:10	3111	MONTE VERDE
445	Arcing, shorted e	electrical equipm	nent			
19-0006675	9/18/2019	17:39:23	17:42:51	0:03:28	CAMINO REAL	OTIL
Subtotal	1		ge Response Time	0:03:28	CAMINO REAL	9TH
460	Accident, potent	ial accident Oth	or			
19-0006614	9/16/2019	15:18:30	15:21:48	0:03:18	II INIDEDO	
Subtotal	1		ge Response Time	0:03:18	JUNIPERO	10TH
522	Water or steam I	eak				
19-0006585	9/15/2019	16:55:36	16:59:45	0.04.00	COENHO	
19-0006787	9/23/2019	21:08:31	21:12:00	0:04:09	SCENIC	10TH
Subtotal	2			0:03:29	MISSION	SANTA LUCIA
	-	Avera	ge Response Time	0:03:49		

Report Date: 10/4/2019

542	Animal rescue					
19-0006235	9/2/2019	9:34:37	9:37:01	0:02:24	8TH	CACANOVA
Subtotal	1	Avera	age Response Time	0:02:24	3111	CASANOVA
550	Public service as	sistance. Other				
19-0006924	9/29/2019	1:28:36	1:31:51	0:03:15	MAICCIONI	
Subtotal	1		age Response Time	0:03:15	MISSION	7TH
551	Assist police or o	ther governme	ntal agoney			
19-0006608	9/16/2019	12:50:30	12:52:47	0.02.17	CANITA EE	
19-0006913	9/28/2019	16:25:18	16:27:39	0:02:17	SANTA FE	5TH
Subtotal	2		ge Response Time	0:02:21 0:02:19	JUNIPERO	OCEAN
552	Police matter		, , , , , , , , , , , , , , , , , , , ,	0.02,23		
19-0006682	9/18/2019	23:53:07	22.55.44			
Subtotal	1		23:55:41	0:02:34	SAN CARLOS	7TH
Japiotai	•	Avera	ge Response Time	0:02:34		
553	Public service					
19-0006212	9/1/2019	10:29:00	10:33:00	0:04:00	CARMELO	11TH
19-0006916	9/28/2019	17:47:30	17:51:23	0:03:53	TORRES	4TH
19-0006961	9/30/2019	9:15:54	9:17:15	0:01:21	SANTA FE	4TH
19-0006966	9/30/2019	14:05:31	14:11:13	0:05:42 *		13TH
19-0006663	9/18/2019	7:48:29	7:53:33	0:05:04 *		FLANDERS
19-0006746	9/22/2019	3:14:31	3:20:00	0:05:29 *		5TH
Subtotal	6	Avera	ge Response Time	0:04:15	0,417,172	эіп
621	Wrong location					
19-0006609	9/16/2019	13:12:19	13:14:47	0:02:28	OCEAN	141001011
Subtotal	1	Avera	ge Response Time	0:02:28	OCLAIN	MISSION
622	No Incident found	on arrival at di	spatch address			
L9-0006497	9/12/2019	10:07:04	10:12:23	0:05:19 *	10TH	
19-0006503	9/12/2019	14:41:10	14:43:27	0:03:19		SCENIC
19-0006562	9/14/2019	20:58:09	21:00:41		MONTE VERDE	OCEAN
19-0006567	9/15/2019	1:12:04	1:14:55	0:02:32	DOLORES	7TH
9-0006584	9/15/2019	15:58:19	16:01:07	0:02:51	SAN CARLOS	7TH
9-0006752	9/22/2019	10:10:52	10:12:40	0:02:48	DOLORES	1ST
Subtotal	6		e Response Time	0:01:48 0:02:56	OCEAN	SCENIC

Report Date: 10/4/2019

652	Steam, vapor, f	og or dust thoug	ht to be smoke			
19-0006215	9/1/2019	12:39:26	12:42:07	0:02:41	7TH	201222
Subtotal	1		age Response Time		71П	DOLORES
661	FMS call party	transported by				
19-0006349		transported by r				
Subtotal	9/6/2019	18:01:41	18:03:21	0:01:40	JUNIPERO	4TH
Subtotal	1	Avera	age Response Time	0:01:40		
671	HazMat release	investigation w	/no HazMat			
19-0006620	9/16/2019	16:55:40	17:00:26	0:04:46	3005 LASUEN	CCENIC
Subtotal	1	Avera	age Response Time	0:04:46	JOOJ LASOLIN	SCENIC
733	Smoke detector	activation due t	o malfunction			
19-0006838	9/25/2019	16:06:53	16:10:17	0.03.24	HAUDEDO	
19-0006843	9/25/2019	17:49:34	17:52:29	0:03:24	JUNIPERO	5TH
Subtotal	2			0:02:55	5TH	JUNIPERO
	-	Avera	ge Response Time	0:03:09		
735	Alarm system so	ounded due to m	alfunction			
19-0006370	9/7/2019	14:51:13	14:56:17	0:05:04	* 25800 HATTON	
19-0006416	9/9/2019	7:36:36	7:40:40	0:04:04	25800 HATTON	
19-0006565	9/14/2019	21:52:45	21:54:56	0:02:11	JUNIPERO	5TH
19-0006747	9/22/2019	4:53:50	4:57:00	0:03:10	SAN CARLOS	7TH
Subtotal	4	Avera	ge Response Time	0:03:37	o ar or areas	/।п
743	Smoke detector	activation, no fi	e- unintentional			
19-0006742	9/21/2019	20:54:44	20:57:38	0:02:54	8TH	
Subtotal	1		ge Response Time	0:02:54	отп	CASANOVA
				0.01.0		
745	Alarm system ac	tivation, no fire	- unintentional			
19-0006202	9/1/2019	4:01:41	4:05:11	0:03:30	TORRES	2ND
19-0006371	9/7/2019	16:39:25	16:42:49	0:03:24	CAMINO REAL	10TH
Subtotal	2	Avera	ge Response Time	0:03:27	- confile	TAILL
7451	Medical Alarm D	evice Activation	. no medical			
19-0006469	9/11/2019	12:38:50	12:43:32	0:04:42	4TH	CARRENTER
19-0006654	9/17/2019	19:01:40	19:04:44	0:04:42	PINE RIDGE	CARPENTER
Subtotal	2		ge Response Time	0:03:53	FINE KIDGE	FOREST

Report Date: 10/4/2019

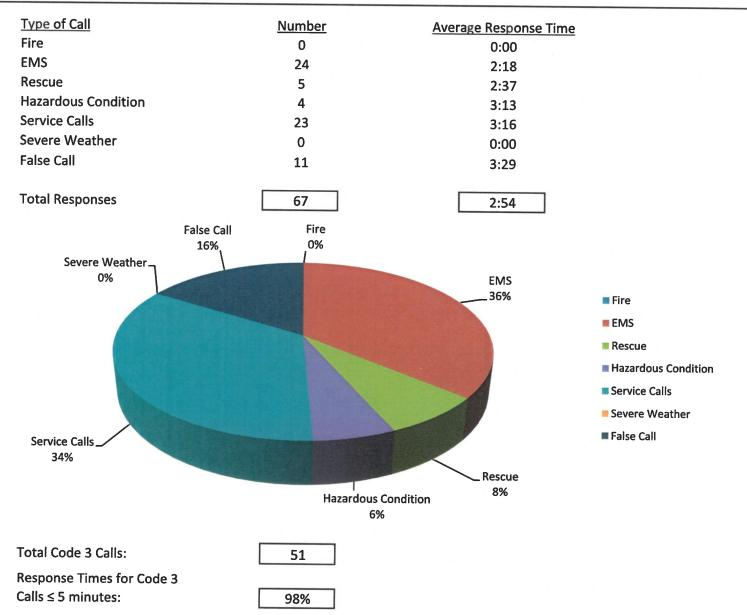
* Over 5 minute responses:

19-0006966	Code 2 response
19-0006663	Code 2 response
19-0006746	Code 2 response
19-0006497	Code 2 response
19-0006370	Code 3, increased response time due to out of jurisdiction location



CARMEL-BY-THE-SEA SEPTEMBER 2019 Response Summary Report by Incident Type





AMR RESPONSE INCIDENTS IN CBTS FOR SEPTEMBER 2019

The Date	Event Number	Run Number	Unit ID	Response Area	I Address	City	Time Received	Time Assigned	Onscene Time	Response time	Time Call Cleared	TransportDesti nation	Reson cancellation
	190905-0532	AMR190905-030724	MED43	MO_Outside EOA	Guadalupe St / 3rd Ave	CARMEL BY THE SEA	9/5/2019 10:32:30 AM	9/5/2019 10:32:47 AM	10:44:27	0:11:40	11:53:05	CHOMP PT AMA	
9/9/2019	190909-1230	AMR190909-031239	MED49	MO_Outside EOA	Mission St / 6th Ave	CARMEL BY THE SEA	9/9/2019 5:43:06 PM	9/9/2019 5:43:14 PM	17:50:15	0:07:01	18:05:50		DT AAAA
9/11/2019	190911-0675	AMR190911-031440	MED41	MO_Outside EOA	4th Ave / Carpenter St	CARMEL BY THE SEA	9/11/2019 12:38:02 PM	9/11/2019 12:38:58 PM	12:44:00	0:05:02	12:44:00		False medical alarm
9/16/2019	190916-0499	AMR190916-032160	MED41	MO_Outside EOA	4th Ave / Junipero Ave	CARMEL BY THE SEA	9/16/2019 10:11:59 AM	9/16/2019 10:12:22 AM	10:20:00	0:07:38	11:15:00	СНОМР	
9/22/2019	190922-0233	AMR190922-032920	MED45	MO_Outside EOA	0 SANTA RITA ST	CARMEL BY THE SEA	9/22/2019 4:45:57 AM	9/22/2019 12:13:54 PM	12:58:48	0:44:54	13:45:38	Westland House	